SIEMENS

Product data sheet 3RT1023-1BB40

CONTACTOR, AC-3 4KW/400V, DC 24 V, 3-POLE, SIZE S0, SCREW CONNECTION

General details:		
product brand name		SIRIUS
product designation		power contactor
Size of the contactor		S0
Protection class IP / on the front		IP20
Degree of pollution		3
Installation altitude / at a height over sea level / maximum	m	2,000
Ambient temperature / during operating	°C	-25 +60
Active power loss / per conductor / typical	W	0.4
Item designation		
• according to DIN EN 61346-2		Q
 according to DIN 40719 extendable after IEC 204-2 / according to IEC 750 		К
Mechanical operating cycles as operating time		
of the contactor / typical		10,000,000
of the contactor with added auxiliary switch block / typical		10,000,000
 of the contactor with added electronics-compatible auxiliary switch block / typical 		5,000,000

Main circuit:		
Number of poles / for main current circuit		3
Number of NC contacts / for main contacts		0
Number of NO contacts / for main contacts		3
Operating current / at AC-1 / at 400 V / at 40 °C ambient temperature / rated value	А	40
Operating current / at AC-1 / at 400 V / at 60 °C ambient temperature / rated value	А	35
Operating current		
• at AC-3 / at 400 V / rated value	Α	9
with 1 current path		
• at DC-1		
• at 24 V / rated value	Α	35
• at 110 V / rated value	Α	4.5
• at DC-3 / at DC-5		

• at 24 V / rated value	Α	20
• at 110 V / rated value	Α	2.5
• with 2 current paths in series		
• at DC-1		
• at 24 V / rated value	Α	35
• at 110 V / rated value	Α	35
• at DC-3 / at DC-5		
• at 24 V / rated value	Α	35
• at 110 V / rated value	Α	15
• with 3 current paths in series		
• at DC-1		
• at 24 V / rated value	Α	35
• at 110 V / rated value	Α	35
• at DC-3 / at DC-5		
• at 24 V / rated value	Α	35
• at 110 V / rated value	Α	35
Service power		
• at AC-1 / at 400 V / rated value	kW	23
• at AC-2 / at 400 V / rated value	kW	4
• at AC-3		
• at 400 V / rated value	kW	4
• at 500 V / rated value	kW	4.5
• at 690 V / rated value	kW	5.5

Control circuit:		
Design of activation		conventional
Type of voltage / of the controlled supply voltage		DC
Control supply voltage / 1		
• for DC		
• rated value	٧	24

Auxiliary circuit:	
Contact reliability / of the auxiliary contacts	1 faulty switching per 100 million (17 V, 1 mA)
Number of NC contacts / for auxiliary contacts	
instantaneous switching	0
lagging switching	0
Number of NO contacts / for auxiliary contacts	
• instantaneous switching	0
leading switching	0
Operating current / of the auxiliary contacts	

• at AC-12 / maximum	Α	10
• at AC-15		
• at 230 V	Α	6
• at 400 V	Α	3
• at DC-12		
• at 60 V	Α	6
• at 110 V	Α	3
• at 220 V	Α	1
• at DC-13		
• at 24 V	Α	10
• at 60 V	Α	2
• at 110 V	Α	1
• at 220 V	Α	0.3

Short-circuit:	
Design of the fuse link	
• for short-circuit protection of the auxiliary switch / required	fuse gL/gG: 10 A
• for short-circuit protection of the main circuit	
 with type of assignment 1 / required 	fuse gL/gG: 63 A
 at type of coordination 2 / required 	fuse aL/aG: 25 A

Installation/mounting/dimensions:		
Type of mounting		screw and snap-on mounting onto 35 mm standard mounting rail according to DIN EN 50022
series installation		Yes
Width	mm	45
Height	mm	85
Depth	mm	101
Distance, to be maintained, to earthed part / sidewards	mm	6

Connection type:		
Design of the electrical connection		
for main current circuit	screw-type terminals	
• for auxiliary and control current circuit	screw-type terminals	

Certificates/approvals:

General Product Approval

Functional Safety / Safety of Machinery





KETI

ROSTEST



SUVA

Test Certificates

Manufacturer

Shipping Approval









GL





other

Manufacturer other

Further information:

Information- and Downloadcenter (Catalogs, Brochures,...)

http://www.siemens.com/industrial-controls/catalogs

Industry Mall (Online ordering system)

http://www.siemens.com/industrial-controls/mall

CAx-Online-Generator

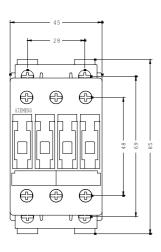
http://www.siemens.com/cax

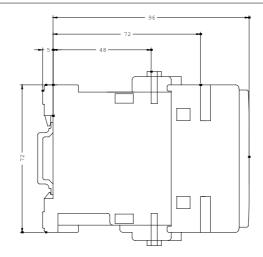
Service&Support (Manuals, Certificates, Characteristics, FAQs,...)

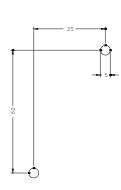
http://support.automation.siemens.com/WW/view/en/3RT1023-1BB40/all

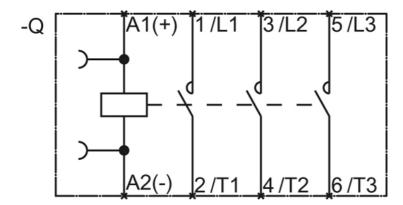
Image database (product images, 2D dimension drawings, 3D models, device circuit diagrams, ...)

http://www.automation.siemens.com/bilddb/cax_en.aspx?mlfb=3RT1023-1BB40









last change: Feb 10, 2012